## Deck Plans • CARNIVAL FREEDOM®

HUNDI,

## **ACCOMMODATIONS SYMBOL LEGEND**

- ▲ Twin Bed and Single Sofa Bed
- ➤ King Bed does not convert to Twin Beds
- ★ 2 Twin Beds (convert to King) and Single Sofa Bed 2 Twin Beds (convert to King) and 1 Upper Pullman
- King Bed (does not convert to Twin Beds) and Single Sofa Bed
- : 2 Twin Beds (convert to King) and 2 Upper Pullmans
- 2 Twin Beds (convert to King), Single Sofa Bed and 1 Upper Pullman
- † 2 Twin Beds (convert to King) and Double Sofa Bed
- 2 Twin Beds (convert to King), Double Sofa Bed and
- = 2 Twin Beds (convert to King), Single Sofa Bed with
- ◆ Stateroom with 2 Porthole Windows
- Connecting staterooms (ideal for families and groups of friends)
- U Unisex Wheelchair Accessible Restroom
- Twin beds do not convert to a King Bed
- 68 Staterooms with obstructed views: 2446, 2449. All accommodations are non-smoking.
- Accessible staterooms are available for guests with disabilities. Please contact Guest Access Services at 1-800-438-6744 ext. 70025 for details, or visit http://www.carnival.com/about-carnival/special-needs.aspx.

## **CATEGORIES**

1A Interior Upper/Lower

PT Porthole

4A 4B 4C 4D 4E 4F 4G 4H Interior

98 Premium Balcony

os Ocean Suite

Grand Suite


Captain's Suite

90 Premium Vista Balcony

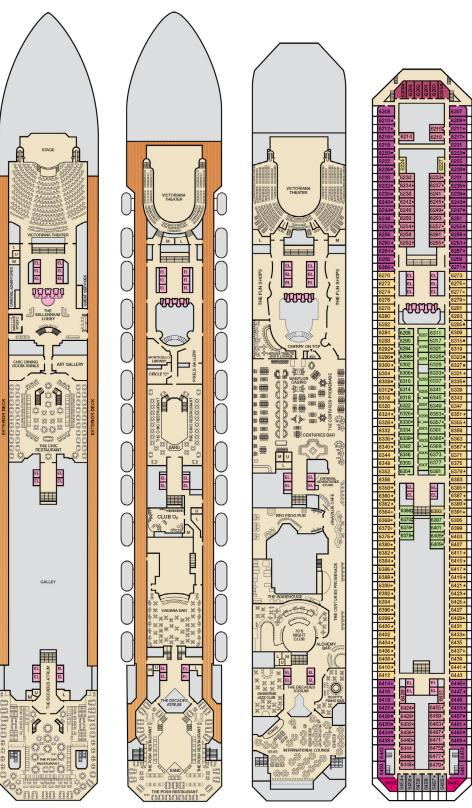
Interior with Picture Window (Walkway View)

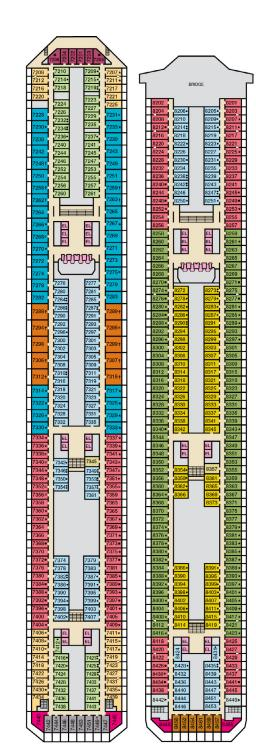
6A 6B 6C Ocean View 6J Scenic Ocean View

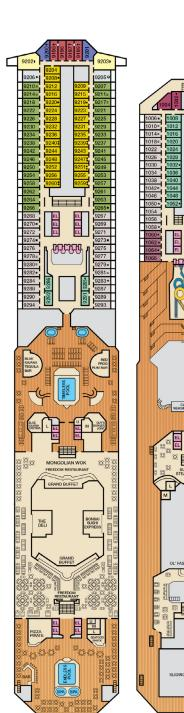
6K Scenic Grand Ocean View

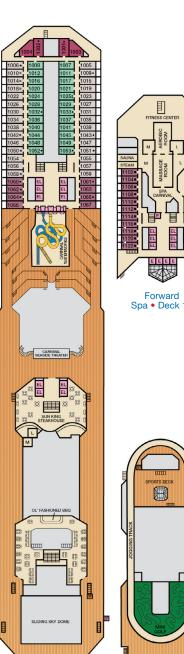


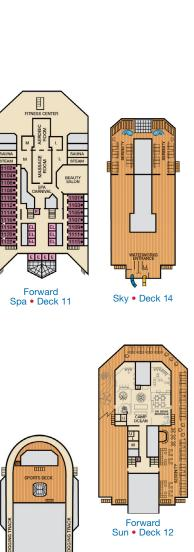
Cruising Speed: 21 Knots Guest Capacity: 2,980 (Double Occupancy)
Total Staff: 1,150 Registry: Panama











Promenade • Deck 5

Upper • Deck 6

Empress • Deck 7

Verandah • Deck 8

Lido • Deck 9

Panorama • Deck 10

Aft Spa • Deck 11

Aft Sun • Deck 12